
O ICOM

HF TRANSCEIVER

IC-F7000



Advanced selective call and ALE make **HF communication easier than ever!**

The IC-F7000 is an HF land mobile transceiver especially designed for long distance communications. Such communications used to require specially skilled operators, but the IC-F7000 makes HF LMR operation simple and efficient with the following advanced functions and features.

Selective call

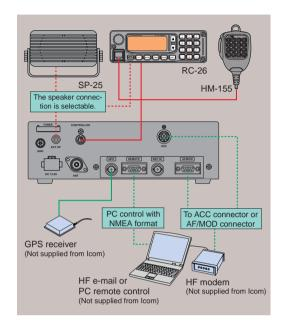
Uses a unique calling address like a telephone number and allows you to make a call directly to a desired station or group. Compatible with other brands of radios

ALE (Automatic Link Establishment) function

This function will check frequency propagation and strength to automatically select the highest quality signal for the best communication possible.

Versatile configuration

The controller and speaker are separated from the main unit. Also, the size of the main unit in particular has been reduced, so that the IC-F7000 can be installed almost anywhere.



Other capabilities available with selective call and ALE

•	
Selcall	Make an individual/group call using a unique 4-digit (or 6-digit) address. The receiving station sends back an acknowledge (ACK) signal and the scanning stops to allow you to communicate.
Selective beacon call	Selective beacon call allows you to check the propagation before an individual/ group call. The receiving station sends back an ACK signal and continues scanning.
GPS beacon call	GPS beacon call* ¹ allows you to request the intended ID station to send position information. The receiving station automatically sends back position information.
GPS position call	GPS position call*1 allows you to send your own position information to the intended ID station.
Status call	Status call ^{*1} requests to send radio status information including power supply voltage, output power and VSWR. This allows you to monitor the radio station from a remote location.
Pagecall	Pagecall ^{*1} allows you to send and receive up to 64-character text messages with the intended ID station. Received messages are recorded in the memory of the radio.
Telcall	Telcall* ² allows you to make a telephone call through a telephone interconnect service provider. Up to a 16-digit telephone number can be programmed.
Emergency selcall	Allows you to broadcast an emergency signal with own position information.
RFDS emergency call*	The RFDS (Royal Flying Doctor Service) emergency call uses a 2-Tone signal for an emergency call. (* Australia version only)
ALE sounding	Automatically sends a sounding signal at a certain interval (0.5–16 hours) to check the channel propagation and stores the data in a table.
ALE individual/net call	Automatically selects the best available channel using the ALE table and establishes a connection. The ALE system complies with the basic requirements of MIL-STD 188-141-B (Appendix A).
ALE AMD (Automatic Message Display)	Allows you to send and receive up to a 90-character text message using the ALE function. Received messages are stored in the memory of the radio.

*1 GPS position call, GPS beacon call, Pagecall and Status call use Icom original commands. These calls may not be compatible with other brands.

HE TRANSCEIVER IC-F7000

*2 Please consult with a telephone interconnect service provider for details.



Versatile configuration

The controller and speaker are separated from the main (RF) unit for flexible installation. A 6m separation cable is attached to the controller. The main unit is only 72mm $(2^{27}/_{32}$ in) in height, so there is almost no limit to the places where the IC-F7000 can be set-up. The supplied hand microphone, HM-155, allows you to control most of the IC-F7000 functions.

Large and clear indication with the dot-matrix LCD

All operational and status information is easily viewed on the full dot-matrix LCD. Editing a message or reading a received message are made easy. Also 10 levels of LCD backlighting are available for clear and bright illumination.

125W of powerful RF output

A full 125W* of output power is available for reliable long distance communication. An effective cooling mechanism allows continuous transmission at full output power. * 100W only for Australia version and for 4MHz

bands and above for General version.

Ample memory channels

The IC-F7000 stores 400 channels, 100 ALE channels, 100 telephone numbers, 100 Selcall IDs and 120 ALE IDs. 20 pagecall with up to 64-character messages and 20 ALE, including up to 90-character ALE AMD messages are stored.

General coverage receiver

Wide band, general coverage receive capability is available from 0.5 to 29.999MHz.

Automatic tuning antenna

The AT230 automatic tuning antenna is recommended for use with the IC-F7000. The AT230 fully covers 2–30MHz. It is also easily installed to a vehicle.

Digital Signal Processor (DSP)

The DSP allows flexible filter setting for J2B (AFSK), F1B (FSK) communication. Optional filters are not required for improved filter performance.

Other features

5 6

8

908

- GPS input (NMEA0183 version 3.01)
- External 32MHz reference input for accurate tuning
- Voice, S-meter and Call mute
- Optional antenna tuner, AT-140 available with antenna element, AH-2b

SPECIFICATIONS

CENIEDA

	JEINERAL		
Frequency coverage	(Unit : MHz):		
Rx	0.5-29	9.9999 (con	tinuous)
Tx	1.6–29	.9999*	
* Some	frequency ra	nges are not	guaranteed.
 Type of emission* 	(SB, LSB), J SK), A1A (CW	
* J3E and A3E only			
Number of channels		gular chann E channels	
 Antenna impedance 	: 50Ω (S	O-239)	
 Power supply requirement 	ent : 13.8V I	DC (10.8–15	.6V)
• Current drain (at 13.8)	/ DC):		
	Tx		Rx
	2-Tone	Voice	Max. Audio

		T	Rx		
		2-Tone	Voice	Max. Audio	
Australia	1.6-29.9MHz	15A	10A	3.0A	
Conorol	1.6-3.9MHz	17A	12A	3.0A	
General	4.0-29.9MHz	16A	11A	3.0A	

- Operating temp. range : -10°C to +60°C
- Frequency stability : ±50Hz (at -10°C to +60°C)

	v×n×D, projections not included).
Main unit	240×72×239mm; 97/16×227/32×913/32 in
Controller	150×50×51mm; 5 ²⁹ / ₃₂ ×1 ³¹ / ₃₂ ×2 in
Speaker	106×62×46mm; 43/16×27/16×113/16 in
 Weight 	:

5	
Main unit	4.6kg; 10.1lb
Controller	220g; 7.7oz
Speaker	370g; 13oz

All stated specifications are subject to change without notice or obligation. Measurements made in accordance with AS/NZS4770-2000. (Australia version only)

TRANSMITTER

• Output power (Selectable) :
Australia 1.6–29.9MHz 100, 50, 10W PEP
General 1.6–3.9MHz 125, 50, 10W PEP
4.0–29.9MHz 100, 50, 10W PEP
• Spurious emissions : -43dB below peak output power
(General version 3.5–3.99MHz: -40dB)

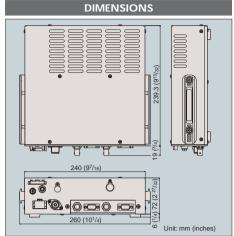
- Carrier suppression · 40dB below peak output power : 50dB below peak output power
- Unwanted sideband (with 1500Hz AF Input)
- Microphone impedance: 600Ω

RECEIVER						
• Sensitivity (pre-amp. ON) :						
	J3E (at 20dB SINAD)	A3E (at 20dB SINAD)				
0.5 – 1.5999MHz	25.1µV emf	200µV emf				
	12.6μV	100µV				
1.6 – 29.9999MHz	1.0µV emf	_				
1.0 - 29.999910172	0.5µV					
Squelch sensitivity (at S-meter) :						

	J3E (at 13.800MHz)	Less	than
		Less	than
	A3E (at 1.000MHz)	Less	than
		Less	than
-			

- · Spurious response rejection ratio: (1.6-29.9999MHz) More than 70dB
- · Audio output power
- (at 13.8V DC)
- · Clarity variable range
- Speaker connector





Applicable U.S. Military Specifications

Icom makes rugged products that have been tested to and passed the following MIL-STD requirements and strict environmental standards.

Standard	MIL 810 C		MIL 810 D		MIL 810 E		MIL 810 F	
Standard	Method	Proc.	Method	Proc.	Method	Proc.	Method	Proc.
High Temp.	501.1	Ι	501.2	I, II	501.3	I, II	501.4	I, II
Low Temp.	502.1	I	502.2	I, II	502.3	I, II	502.4-3	I, II
Vibration	514.2	VIII, X	514.3	I	514.4	Ι	514.5	Ι
Shock	516.2	Ι	516.3	I	516.4	Ι	516.5	Ι
Supplied accessories: Hand microphone, HM-155 Remote controller, RC-26 DC power cable Tuner connector kit Mounting bracket kits for main unit and remote controller								

OPTIONS



AT-140 HE AUTOMATIC ANTENNA TUNER Covers 1.6-30MHz with a 7m (23 ft) or longer wire antenna AT-130/E is also available



HM-155 HAND MICROPHONE RC-26 REMOTE CONTROLLER Remote function microphone and remote controller head. Same as supplied.



For mobile operation with the AT-140 or AT-130/E. All bands between 7-30MHz can be matched.



SP-25 EXTERNAL SPEAKER External speaker. Same as supplied. Input impedance: 40. Max. input power: 7W.



MN-100 ANTENNA MATCHER Match the transceiver to a dipole antenna without applying DC power, 8m×2 antenna wires come attached



OPC-1286/OPC-1286N SHIELDED CONTROL CABLE 10m (32.8ft) shielded control cable connects between AT-140 and transceiver. OPC-1286N is for use with AT-140 (Version 36).



10µV (threshold) 32mV (tight) 32µV (threshold) 320mV (tight)

Match the transceiver to a longwire antenna without applying DC power, 15m×1 antenna wire . comes attached



OPC-1287 SHIELDED CONTROL CABLE 5m (16.4ft) shielded control cable connects between Moonraker AT230 and transceiver.



AH-710 FOLDED DIPOLE ANTENNA Covers from 1.9 to 30MHz. Has an SO-239 connector. Easy to assemble (non-kink construction).



AT230 AUTOMATIC TUNING ANTENNA

(Moonraker Australia Pty. Limited) 2.6m (8.5ft) length mobile mount whip antenna covers 2-30MHz with automatic tuning function. Continuous CW transmission at high power not guaranteed with AT230.

Count on us!

Icom Inc. 1-1-32, Kami-minami, Hirano-ku, Osaka 547-0003, Japan Phone: +81 (06) 6793 5302 Fax: +81 (06) 6793 0013 URL: http://www.icom.co.ip/world/index.html

Icom America Inc.

2380 116th Avenue NE, Bellevue, WA 98004, U.S.A. Phone : +1 (425) 454-8155 Fax : +1 (425) 454-1509 E-mail : sales@icomamerica.com URL : http://www.icomamerica.com

Icom Canada

Glenwood Centre #150-6165 Highway 17, Delta, B.C., V4K 5B8, Canada Phone : +1 (604) 952-4266 Fax : +1 (604) 952-0090 -mail : info@icomcanada.com RL : http://www.icomcanada.com URL

Icom (Australia) Pty. Ltd. Unit 1 / 103 Garden Road, Clayton, VIC 3168 Australia Phone: +61 (03) 9549 7500 Fax : +61 (03) 9549 7505 E-mail : sales@icom.net.au URL : http://www.icom.net.au

Icom New Zealand

146A Harris Road, East Tamaki Auckland, New Zealand Phone : +64 (09) 274 4062 Fax : +64 (09) 274 4708 E-mail : inquiries@icom.co.nz URL : http://www.icom.co.nz

Icom (Europe) GmbH

Communication Equipment Himmelgeister Str. 100, D-40225 Düsseldorf, Germany Phone : +49 (0211) 346047 Fax : +49 (0211) 333639 E-mail : info@icomeurope.com URL : http://www.icomeurope. : http://www.icomeurope.com

Icom Spain S.L.

Ctra. Rubi, No. 88 "Edificio Can Castanyer" 08190, Sant Cugat del Valles, Barcelona, Spain Phone : +34 (93) 590 26 70 Fax :+34 (93) 589 04 46 mail : icom@icomspain.com RL : http://www.icomspain.com URI

Icom (UK) Ltd.

Unit 9. Sea St., Herne Bay, Kent, CT6 8LD, U.K. Phone : +44 (01227) 741741 Fax : +44 (01227) 741742 E-mail : info@icomuk.co.uk URL : http://www.icomuk.co.uk

Icom France s.a.s.

Zac de la Plaine, 1 Rue Brindeionc des Moulinais. BP 45804. 31505 Toulouse Cedex 5, France Phone : +33 (5) 61 36 03 03 Fax : +33 (5) 61 36 03 00 E-mail : icom@icom-france.com URL : http://www.icom-france.com

Icom Polska

Sopot, 3 maja 54, Poland Phone : +48 (58) 550 7135 Fax : +48 (58) 551 0484 E-mail : icompolska@icompolska.com.pl URL : http://www.icompolska.com.pl

Asia Icom Inc.

GF No. 68, Sec. 1 Cheng-Teh Road, Taipei, Taiwan, R.O.C. Phone: +886 (02) 2559 1899 Fax :+886 (02) 2559 1874 E-mail : sales@asia-icom.com URL : http://www.asia-icom.com

Beijing Icom Ltd.

10C07, Long Silver Mansion, No.88, Yong Ding Road, Haidian District, Beijing, 100039, China Phone: +86 (010) 5889 5391/5392/5393 Fax: +86 (010) 5889 5395 E-mail : bjicom@bjicom.com : http://www.bjicom.com URL

Your local distributor/dealer:



: 4.0W typical at 10% distortion

: 2-conductor 3.5 (d) mm (1/8")/4Ω

with a 4Ω load

: ±150Hz

